

Blockheads - Lisa Bongean

QUILT MEASURES - 88” X 88”

8” finished block
Make 24 Red Total
Make 25 Blue Total

Parts:
6” Blockhead block - 49 required.
Make 24 - 1” finished HSTs per block .
Total - Blue - 600
Red - 576

If using Primitive Gatherings’ 1” finished HST Triangle Paper, use three matching squares of print and background for each block. Cut squares - 4” x 4”.

Cut 196- 1 ½” corner squares

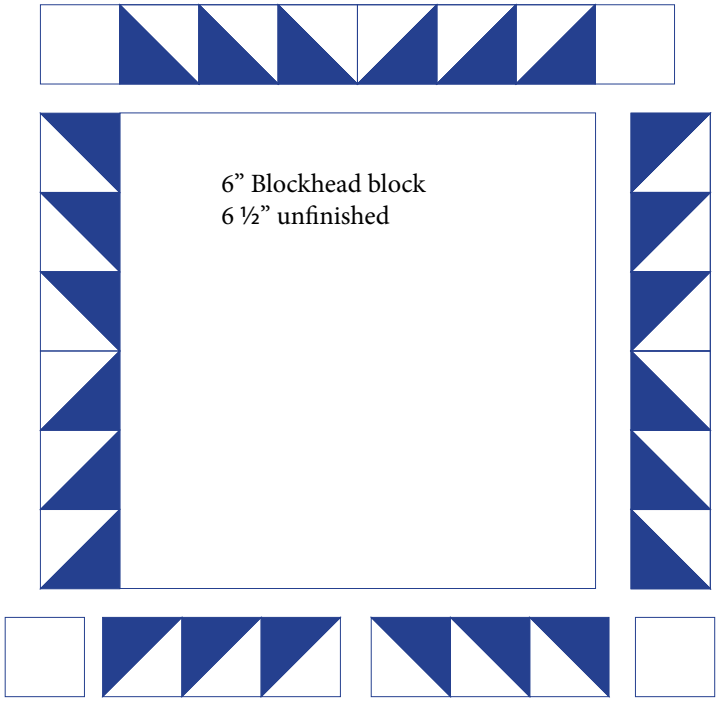

2” FINISHED SAWTOOTH STARS FOR CORNERSTONES.
Make 32 Red
Make 32 Blue

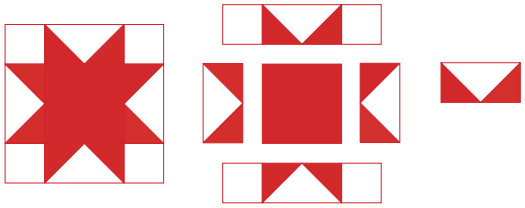

If using HSTs and PG 1” finished Triangle Paper:
Red/Blue - Cut 1 square - 1 ½” x 1 ½” for center and 1 square - 4” x 4” for geese HSTs.
Background - Cut 4 squares - 1 ½” x 1 ½” for corners and 1 square - 4” x 4” for geese HSTs.

If using No-Waste Flying Geese:
Red/Blue - Cut 1 square - 1 ½” x 1 ½” for center and 4 squares - 1⅜” x 1⅜” for geese.
Background - Cut 4 squares - 1 ½” x 1 ½” for corners and 1 square - 2 ¼” x 2 ¼” for geese.

Sashing - Cut 2 ½” x 8 ½”
Cut - 112

Border - Cut 9 strips 8 ½” x 42” wof. Piece strips.
Side borders - Cut 2 - 8 ½” x 72 ½”.
Top/Bottom borders - Cut 2 - 8 ½” x 88 ½”.